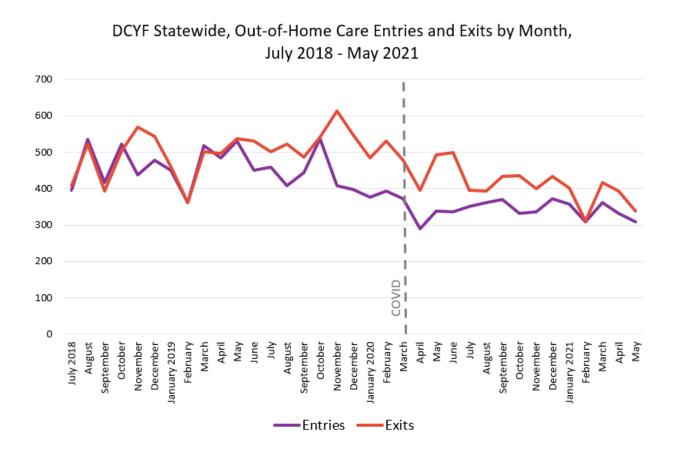
Out-of-Home Care Entry and Exit Trends

July 2018 – May 2021



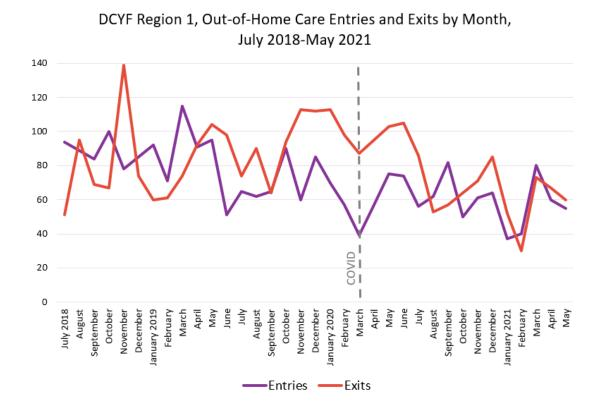
Statewide, the trend of increasing exits and decreasing entries began before the COVID-19 pandemic. The trend continued following the pandemic, although now they appear to be converging again.

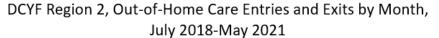
In most regions the same trend holds, although regions vary in the length of time exits exceed entries.

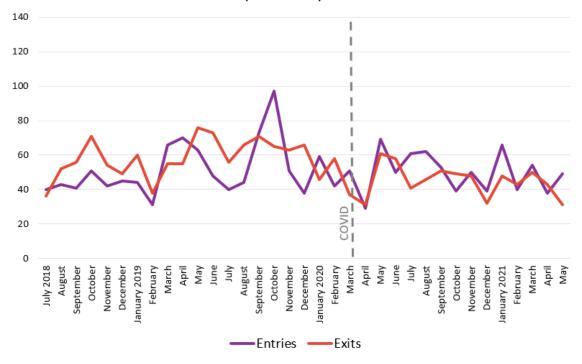
Data Source: DCYF InfoFamLink Out-of-Home Care Exits and Entries monthly totals accessed June 14, 2021, children ages 0-17 in placement care authority of DCYF.



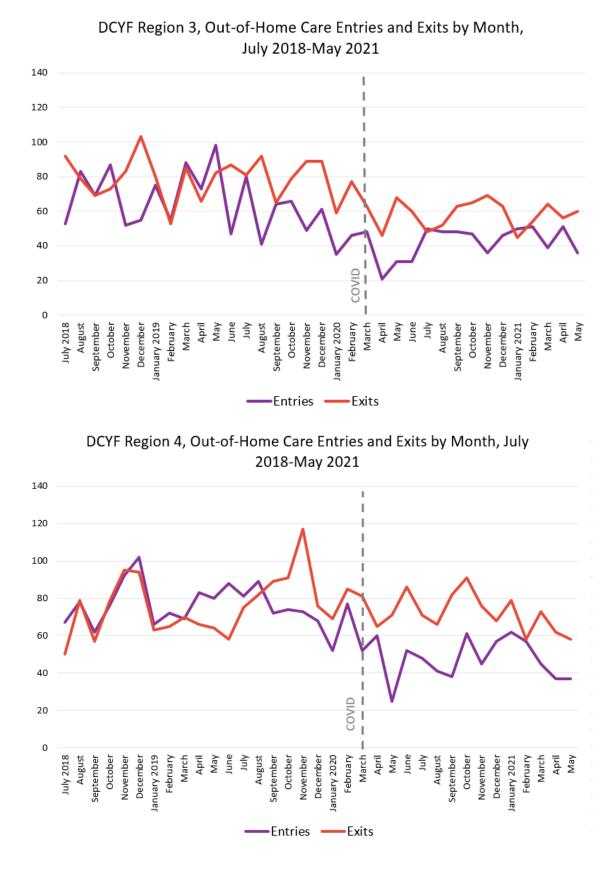
Original Date: June 21, 2021 | Revised Date: June 21, 2021 Office of Innovation, Alignment, and Accountability | Approved for distribution by Director of OIAA



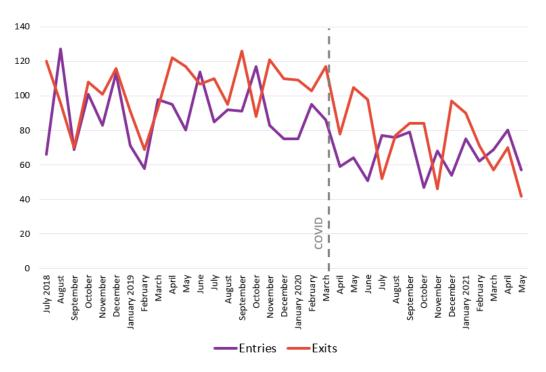




Original Date: June 21, 2021 | Revised Date: June 21, 2021 Office of Innovation, Alignment, and Accountability | Approved for distribution by Director of OIAA

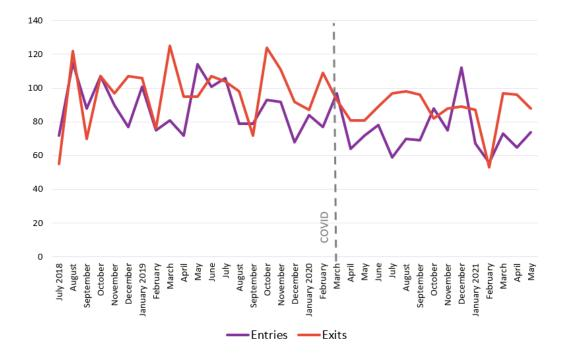


Original Date: June 21, 2021 | Revised Date: June 21, 2021 Office of Innovation, Alignment, and Accountability | Approved for distribution by Director of OIAA



DCYF Region 5, Out-of-Home Care Entries and Exits by Month, July 2018-May 2021

DCYF Region 6, Out-of-Home Care Entries and Exits by Month, July 2018-May 2021



Original Date: June 21, 2021 | Revised Date: June 21, 2021 Office of Innovation, Alignment, and Accountability | Approved for distribution by Director of OIAA